BRN-M Torsional ring module

Description

Capacities: (E_{max}) 25,30,40,50,60t

Rated output: 2.0mV/V Digital:1,000,000d

Accuracy: C3 OIML R60

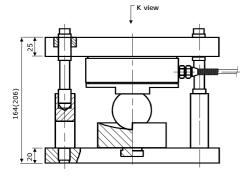
Material of elastomer: Alloy steel or stainless steel

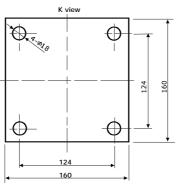
Dimensions

Execution standard: GB/T 7551-1997 Certificate (eqv OIML R60) Combined error: 0.015%

Sealed to IEC 529: Protection grade: IP67 or IP68. Protection against total immersion in water for 30 minutes at a pressure corresponding to a 1 m head of water.

(In mm. 1mm = 0.03937 inches)





Note: (**) are for BRN-M-40~60t

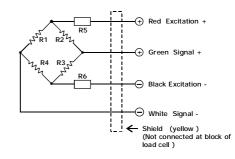
Specification

Item \ Parameter	C3	Unit
Rated load (Emax):	25,30,40,50,60	t
Maximal numbers of load cell verification Intervals (NIc):	3000	d
Minimum load cell verification intervals Intervals (Vmin):	0.01	% of rated load
Rated output (Cn):	2.0±0.1%	mV/V
*Combined error:	0.015	\pm % of rated output
Temperature effect on sensitivity(Tkc):	0.0012	\pm % of rated output/°C
Temperature effect on zero balance(Tk0):	0.0008	±% of rated output/℃
Zero balance:	1.0	\pm % of rated output
Input resistance(Rlc):	1550 ± 5	Ω (Ohms)
Output resistance(Ro):	1402 ± 2	Ω (Ohms)
Insulation resistance:	≥5000	MΩ (Mega-Ohms)
Safe overload:	150	% of rated capability
Ultimate overload:	300	% of rated capability
Operating temperature range:	-20~+70/-20~+160	୯/℉
Recommend excitation:	8~24	V(DC or AC)
Maximum excitation:	48	V(DC or AC)
Material of elastomer:	Alloy steel / Stainless steel	
Protection class:	IP67/IP68	

The data for deviation of synthesis error,TK0,TKc are typicl values. The sum of these data meets the requirements according to OIML R60

Circuit Diagram

Electrical Termination 4 Core cable standard lengths: <=30t: 12.0 m, >=40t: 18mDiameter: $\phi 6$ Connection: Refer to the following drawing:



Notice:

Do not change the length of cable, or lese, it will effect the sensitivity of load cell.

Copyright

Modifications reserved All details describe our products in general from only.

They are not to be understood as express warranty and do not constitute liability whatsoever.

The company reserves the right to make amendments to this datasheet information without prior notice.

No part of this datasheet, including the texts, photographs, may be reproduced or transmitted without the express written permission of Ningbo Benui Electric Co.,Ltd.



Ningbo Benui Electric Co.,Ltd. Add:No.18,YangShaShan Xi 9 Road, ChunXiao, Ningbo Economic&Technical Development Zone,China ZIP:315800 Tel: +86-574-8680 6868 0574-8680 6866 Fax: +86-574-8680 6862 0574-8680 6866

Tel: +86-574-8680 6868 0574-8680 6865 Fax: +86-574-8680 6862 0574-8680 6866 E-mail: sales@benui.com http://www.benui.com www.loadcell.cn